

BETA Hydraulic Clamps™



- Polypropylene Cushion and Steel Components
- Temperature range is-22°F to 194°F (-30°C to +90°C)
- Shock-Absorption, Vibration
 Dampening and Noise Reducing
 Properties
- Hydraulic Hoses, Pipes, Tubes and Electrical Cables



Call ZSi-Foster at (800) 323-7053 or order now at ZSi-Foster.com

Beta Clamps - Overview





Beta Clamps are an economical and easy way of securing pipe, tube, hose, and electrical cables. They are used in industrial, mobile and marine hydraulics, general industrial pipe construction, press technology, instrumentation and control technology, and many other applications.

- Shock absorption, vibration dampening, and noise reducing properties
- Securely and easily anchor clamps to machinery and steel work with weldable plates.
- Easily cleaned
- Ribs in clamp bore absorb shock and vibration in direction of tube
- Upper and lower clamp halves are identical.
- Available in complete units and individual components.

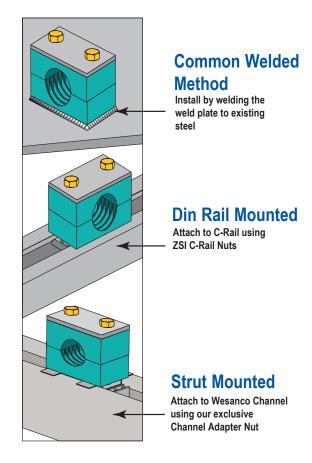
CLAMP BODY

- Standard Polypropylene (Green Color)
 -22°F to 194°F (-30°C to +90°C)
- Aluminum is available for use in high heat applications

CLAMP COMPONENTS – The other metallic components of the clamps are manufactured in:

- Lower and upper plates: steel, stainless steel type 304
- Screw bolts: steel, S40C, stainless steel type 304
- Please call 1.800.323.7053 for information on other metals.

Installation Options



- 2 - www.zsi-foster.com

Beta Clamps - Standard







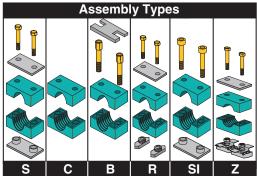
Steel w/ Polypropylene Cushion

Steel w/ Aluminum Cushion

BETA STANDARD SERIES

- Cushions are Polypropylene (Green Color)
- Recommended for systems with less than 1,500 psi (103 bar) without dynamic loads.
- Use for standard hydraulics, general pipe construction, electrical cables, and general duty piping applications subject to moderate levels of shock and vibration.
- Aluminum cushions and are used in higher heat applications up to 500°F (260°C).

INSTALLATION - Refer to pages 9 – 11 for complete installation guide.

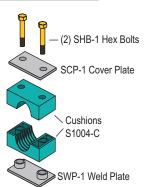


	<u>s</u> c	D I				
ORDERING EXAMPLE						
	\$1004-\$					
AS	ASSEMBLY INCLUDES					
Quantity	Quantity Part No.					
1 Each	SWP1	Weld Plate				
1 Each	SCP1	Cover Plate				
2 Each	SHB1	Hex Bolts				

S1004C

1 set

Cushions



Group	Part No. *	Tube Size	Pipe Size	Metric Size	Bolt
	S1004	1/4" (0.250)	-	-	
	S1006	3/8"(0.375)	_	_	
	SM1006	<u> </u>	- 1	6mm	1 / 11 00 41 / 11
S 1	S1007	-	1/8" (0.405)	_	1/4"-20 x 11/4"
	SM1008	-	_	8mm	ĺ
	SM1012	-	-	12mm	1
	S2008	1/2" (0.500)	-	-	
	S2009	-	1/4" (0.540)	_	1
	S2010	5/8" (0.625)	-	_	
S2	S2011	-	3/8" (0.675)	_	1/4"-20 x 1 ³ /8"
	SM2014	-	-	14mm	
	SM2015	-	-	15mm	
	SM2018	-	_	18mm	
	S3012	3/4" (0.750)	_	-	
	S3014	-	1/2" (0.840)	_	1
00	S3015	7/8" (0.875)	_	_	1/4"-20 x 11/2"
S 3	S3016	1" (1.000)	_	_	1/4 -20 X 11/2
	SM3020	-	_	20mm	
	SM3025	-	_	25mm	
	S4017	-	3/4" (1.050)	-	
S4	S4018	1 ¹ /8" (1.125)	_	_	¹ / ₄ "-20 x 1 ³ / ₄ "
	SM4030	-	_	30mm	
	S5020	1 ¹ / ₄ " (1.250)	_	-	
	S5021	-	1" (1.315)	_	
S 5	S5024	11/2" (1.500)	-	_	1/4"-20 x 21/2"
	S5027	-	1 ¹ / ₄ " (1.660)	_	
	SM5035	-	-	35mm	
	S6028	1 ³ /4" (1.750)	_	_	
S6	S6030	_	11/2" (1.900)	-	¹ / ₄ "-20 x 2 ³ / ₄ "
	S6032	2" (2.000)	- 1	_	1
	S7038	_	2" (2.375)	-	
	S7036	21/4" (2.250)	- 1	_	1
S 7	S7040	21/2" (2.500)	-	-	1/4"-20 x 4"
	S7044	23/4" (2.750)	- 1	_	1
	S7048	3" (3.000)	-	-	1
		* For additional s	izes contact fa	actory.	

SUFFIX

Note: Add assembly type to part number.

Example: S1004<u>S-SS</u> provides the complete assembly as shown with stainless steel components.

NOTE: SM (metric) only available in Steel with Polypropylene (green) cushion.

 Components
 Cushion
 Example

 none
 Steel
 Polypropylene (green)
 \$1004\$

 -AL
 Steel
 Aluminum
 \$1004\$-AL

 -SS
 Stainless Steel
 Polypropylene (green)
 \$1004\$-SS

STANDARD SE COVER PLA		STANDARD SI SAFETY PLA		STANDARD S WELD PLA		HEX BOI (Two required per		STACKING B (Two required per	
	SCP1 Thru SCP7		SP1 Thru SP-6		SWP1 Thru SWP7		SHB1 Thru SHB7		SB1 Thru SB6
STANDARD SERIES CAP required per asse		C-RAIL NU (Two required per o		C-RAIL		STRUT N For Connection t		WESANCO CH	ANNEL
	SC-1 Thru SC-6		SRN1-6		SCR1 SCR2		ZSA1-8 (Two required per assembly)		W200 W210 W400

ZSi

Beta Clamps - Heavy





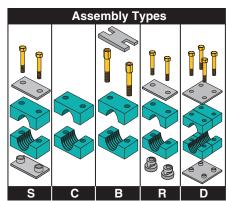
Steel w/Polypropylene Cushion

Steel w/Aluminum Cushion

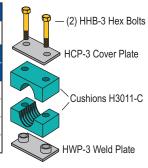
BETA HEAVY SERIES

- Recommended systems with greater than 1,500 psi (103 bar) operating pressure, operations with pressure surges, and applications with wide temperature fluctuations.
- Absorbs high levels of shock, noise, and vibration
- Cushions are polypropylene (Green color) or Aluminum.
- Aluminum cushions and are used in higher heat applications up to 500°F (260°C).

INSTALLATION - Refer to pages 9 – 11 for complete installation guide.



Ol	ORDERING EXAMPLE						
	H3004S						
A	ASSEMBLY INCLUDES						
Quantity	Part No.	Description					
1 Each	HWP3	Weld Plate					
1 Each	НСР3	Cover Plate					
2 Each	HHB3	Hex Bolts					
1 set	H3011C	Cushions					



Group	Part No.	Tube Size	Pipe Size	Hex Bolt		
	H3004	1/4"(0.250)	-			
	H3006	³ /8" (0.375)	-			
	H3007	-	1/8" (0.405)			
Н3	H3008	1/2" (0.500)	-	³ /8"-16 x 1- ³ /4"		
	H3009	-	1/4" (0.540)			
	H3010	5/8" (0.625)	-			
	H3011	-	3/8" (0.675)			
	H4012	³ /4" (0.750)	_			
	H4014	-	1/2 (0.840)			
H4	H4015	7/8" (0.875)	-	³ /8"-16 x 2- ¹ /4"		
	H4016	1" (1.000)	-			
	H4017	-	³ /4" (1.050)			
	H5020	11/4" (1.250)	-			
H5	H5021	-	1" (1.315)	³ /8"-16 x 2- ³ /4"		
нэ	H5024	11/2" (1.500)	-	98 -10 X Z-94		
	H5027	-	11/4" (1.660)			
	H6028	1 ³ / ₄ " (1.750)	_			
	H6030	_	11/2" (1.900)			
Н6	H6032	2" (2.000)	_	¹ /2"-13 x 4"		
по	H6034	21/4" (2.250)	_	72 -13 X 4		
	H6038	23/8" (2.375)	2" (2.375)			
	H6040	21/2 (2.500)	_			
	H7044	23/4" (2.750)	_			
	H7046	-	21/2"(2.870)			
H7	H7050	3"(3.000)	_	5/8"-11 x 5- ¹ /4"		
	H7056	_	3"(3.500)			
	H7057	31/2"(3.500)	-			
H8	H8072	-	4" (4.500)	M20 x 190mm		
Н9	H9089	_	5" (5.563)	M24 x 220mm		
пв	H9106	_	6" (6.625)	10124 X 220111111		
H10 *	H10137	_	8" (8.625)	M30 x 300mm		
H11 *	H11170	_	10" (10.750)	M30 x 450mm		
			* Only available in "S" configuration For additional sizes contact factory			

*

For additional sizes contact factory.

Note: Add assembly type to part number.

Example: H30045-SS provides the complet

Example: H3004<u>S-SS</u> provides the complete assembly as shown with stainless steel components.

SUFFIX	Components	Cushion	Example (complete assembly):	
NONE	Steel	Polypropylene (green)	H3004S	
-AL	Steel	Aluminum	H3004S-AL	
-SS	Stainless Steel	Polypropylene(green)	H3004S-SS	

HEAVY SER COVER PLA		HEAVY SERIES SAFETY PLATE		HEAVY SERIE WELD PLATE		HEAVY SERIES HEX (Two required per single o		HEAVY SERIES STAC (Two required per sing	
	HCP3 Thru HCP9		HSP3 Thru HSP9		HWP3 Thru HWP9		HHB3 Thru HHB9		HSB3 Thru HSB9
C-RAIL NU		C-RAIL		HEAVY SERIE		HEAVY SERIES			
(Two required per sing	le assembly)	CRAIL		DOUBLE WELD P	LATE	DOUBLE COVER P	LAIL		

- 4 - www.zsi-foster.com

Beta Clamps - Twin



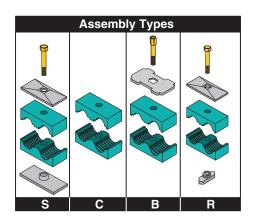
Hex Bolt



BETA CLAMPS TWIN SERIES are ideal for general-duty applications subject to moderate levels of shock and vibration. Cushions in this series are Polypropylene (Green Color).

Call factory for additional sizes and cushion material

INSTALLATION - Refer to pages 9 – 11 for complete installation guide.



TI	T1006	T1006-SS	3/8"		1/4"-20 x 1 ³ /8"
	T1007	T1007-SS		1/8"	
	T2008	T2008-SS	1/2"		
T2	T2009	T2009-SS		1/4"	5/16"-18
12	T2010	T2010-SS	5/8"		x 1 ³ /8"
	T2011	T2011-SS		3/8"	
	T3012	T3012-SS	3/4"		
Т3	T3014	T3014-SS		1/2"	5/16"-18
13	T3015	T3015-SS	7/8"		x 13/4"
	T3016	T3016-SS	1"		
T4	T4017	T4017-SS		3/4"	5/16"-18
14	T4018	T4018-SS	11/8"		x 2"
	T5020	T5020-SS	11/4"		
7,	T5021	T5021-SS		1	5/16-18
T5	T5024	T5024-SS	11/2		x 2 ³ /8
	T5027	T5027-SS		11/4	

Stainless Steel

Part No.

T1004-SS

Tube Size

1/4

Pipe Size

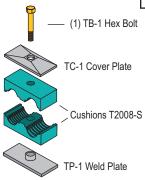
Steel

Part No.

T1004

Note: Add Assembly type to Part No.- **Example: T1004\underline{S}** provides the complete assembly as shown

ORDERING EXAMPLE						
	T2008S					
A	ASSEMBLY INCLUDES					
Quantity	Quantity Part No. Description					
1 Each	TP1	Weld Plate				
1 Each	TC1	Cover Plate				
1 Each	TB1	Hex Bolts				
1 set	T2008S	Cushions				



TWIN SERIE COVER PLAT		TWIN SER Safety Pl		TWIN SERIES WELD PLATE		TWIN STACKING	BOLTS
	TC1 Thru TC5		TSP1 Thru TSP5		TP1 Thru TP5		TSB1 Thru TSB5
TWIN HEX BO	OLT	C-RAIL N	UT	C-RAIL			
	TB1 Thru TB5		SRN1-6 TRN2-5		SCR1 SCR2		

ZSi

Beta Clamps - Smoothie

BETA SMOOTHIE STANDARD SERIES



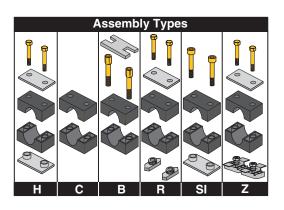
BETA SMOOTHIE TWIN SERIES

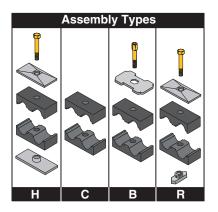


Beta Smoothies are ideal for general-duty applications where there is a need to reduce wear on hose connection caused by vibration and surge.

- Chamfered and smooth core protects hose cover and extends the life of the hose
- Uses Standard Beta hardware
- Reduces wear on hose connection caused by vibration and surge

INSTALLATION - Refer to pages 9 – 11 for complete installation guide.





Group	Part No.	SAE 100R1 Hose Size	Bolt
S 2	S2004H	1/4"	¹ / ₄ – 20 x 1 ³ / ₈
34	S2006H	3/8"	74 – 20 X 19/8
CO	S3008H	1/2"	1/- 00 11/-
\$3	S3010H	5/8"	$1/4 - 20 \times 11/2$
S4	S4012H	3/4"	¹ /4 – 20 x 1 ³ /4
S 5	S5016H	1"	1/4 - 20 x 21/2

^{*}For additional sizes and stainless steel contact factory.

Note: Add Assembly type to Part No.- **Example: S2004**<u>H</u> provides the complete assembly as shown

Group	Part No.	SAE 100R1 Hose Size	Bolt
T2	T2004H	1/4"	5/16 – 18 x 1 ³ /8
12	T2006H	3/8"	7 16 — 10 X 19 8
T3	T3008H	1/2"	5/16 — 18 x 1 3/4
T4	T4010H	5/8"	5/16 — 18 x 2
14	T4012H	3/4"	7/16 — 10 X Z
T5	T5016H]"	5/16 — 18 x 2 3/8

 $\ensuremath{^{*}}\textsc{For}$ additional sizes and stainless steel contact factory.

Note: Add Assembly type to Part No.- **Example: T2004\underline{H}** provides the complete assembly as shown

Beta Clamps - Rubber Insert

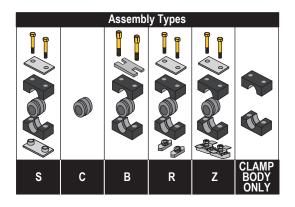


BETA STANDARD RUBBER INSERT SERIES



- One cushion block provides flexible size range of cushioning.
- Smooth bore core can be used on hose, or for vibration reduction
- Broad range of metric sizes.
- Maintains center line when used in groups.

INSTALLATION - Refer to pages 9 – 11 for complete installation guide.



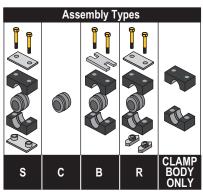
Group	Part No.	EE-Rubber Insert Bore Size Ø D		Tube	Pipe	Recommended Nominal	Bolt
Отоор		in	mm	O.D.		Size Hose O.D. Min - Max	Size
	SM4006RI	0.24	6	-	-	0.22 - 0.24	
	SM4008RI	0.32	8	1/16"	-	0.30 - 0.32	
	S4007RI	0.39	10		1/8"	0.37 - 0.39	
	SM4012RI	0.47	12	-	-	0.45 - 0.47	
	S4008RI	0.50	12.7	1/2"	-	0.48 - 0.50	1/ 00
S4	SM4014RI	0.55	14	-	-	0.53 - 0.55	1/4-20 x1 ³ /4
	SM4015RI	0.59	15		-	0.57 - 0.59	
	S4010RI	0.63	16	5/8"	-	0.61 - 0.63	
	S4011RI	0.68	17.2		3/8"	0.66 -0.68	
	S4012RI	0.75	19	3/4"	-	0.73 - 0.75	
	S4C		Clamp Body Only (Group S4)				
	S6014RI	0.79	20		1/2"	0.77 - 0.79	
	S6015RI	0.87	22	7/8"	-	0.85 - 0.87	
	S6016RI	0.98	25]"	-	0.96 - 0.98	
\$6	S6017RI	1.06	26.9	-	3/4"	1.04 - 1.06	1/4-20
	SM6028RI	1.10	28	-	-	1.08 - 1.10	x2 ³ / ₄
	SM6030RI	1.18	30	-	-	1.16 - 1.18	
	S6020RI	1.26	32	11/4"	-	1.24 - 1.26	
	S6C		Cla	mp Body O	nly (Group :	S5)	

*For additional sizes and stainless steel contact factory.

Note: Add Assembly type to Part No.- **Example:** SM4006RIS provides the complete assembly as shown

BETA HEAVY RUBBER INSERT SERIES





- Used for high pressure hydraulics and heavy duty operations.
- Used for intermittent load and high oil speeds.
- Increase size range over standard series.

INSTALLATION - Refer to pages 9 – 11 for complete installation guide.

Group	Part No.	Bore Ø D in. (mm)	Tube O.D.	Pipe Size	Nom. Size Hose O.D	Bolt Size
Н4	HM4006RI	0.24 (6)	-	-	0.22 - 0.24	
	HM4008RI	0.32 (8)	1/16"	-	0.30 - 0.32	1
	H4007RI	0.39 (10)	-	1/8"	0.37 - 0.39	j
	HM4012RI	0.47 (12)	-	-	0.45 - 0.47	j
	H4008RI	0.50 (12.7)	1/2"	-	0.48 - 0.50	2/ 1/
	HM4014RI	0.55 (14)	٠.	-	0.53 - 0.55	3/8-16x 21/4
	HM4015RI	0.59 (15)	-	-	0.57 - 0.59	Z1/4
	H4010RI	0.63 (16)	5/8"	-	0.61 - 0.63	ĺ
	H4011RI	0.68 (17.2)		3/8"	0.66 -0.68	1
	H4012RI	0.75 (19)	3/4"	-	0.73 - 0.75]
	H4C		ımp Body (Only (Group		
	H5014RI	0.79 (20)	-	1/2"	0.77 - 0.79	
	H5015RI	0.87 (22)	7/8"	-	0.85 - 0.87]
	H5016RI	0.98 (25)	1"	-	0.96 - 0.98	
Н5	H5017RI	1.06 (26.9)	-	3/4"	1.04 - 1.06	³ /8-16x
	HM5028RI	1.10 (28)	<u> </u>	-	1.08 - 1.10	23/4
	HM5030RI	1.18 (30)	-	-	1.16 - 1.18	
	H5020RI	1.26 (32)	11/4"	l - Only (Group	1.24 - 1.26	
	H5C					
	H6021RI	1.33 (33.7)	· .]"	1.31 - 1.33	1/2-13x
	HM6035RI	1.38 (35)	-	-	1.36 - 1.38	
	H6024RI	1.50 (38)	11/2"	-	1.48 - 1.50	
	HM6040RI	1.58 (40)	<u> </u>	-	1.56 - 1.58	
	H6027RI	1.65 (42)	<u> </u>	11/4"	1.63 - 1.65	
H6	HM6045RI	1.79 (45.5)	-	-	1.77 - 1.79	4
	H6030RI	1.89 (48)	- 0"	11/2"	1.87 - 1.89	ļ
	H6032RI	2.01 (51)	2"	-	1.99 - 2.01	
	H6034RI	2.10 (53.4)	21/8"	-	2.08 - 2.10	{
	HM6056RI	2.22 (56.4)	- D. J. /)-l /C	2.2 - 2.22	{
	H6C H7038RI		I IIIb Roak (Only (Group 2"		
		2.36 (60)	<u> </u>	<u> </u>	2.34 - 2.36	-
	HM7065RI	2.56 (65)	<u> </u>	-	2.54 - 2.56	
H7	HM7070RI	2.76 (70)	ļ .	01/:11	2.74 - 2.76	5/8-11x
	H7046RI	2.87 (73)	-	21/2"	2.85 - 2.87	51/2
	H7050RI	2.99 (76) 3" - 2.97 - 2.99 Clamp Body Only (Group H7)				
	H7C		mp Body (I	Jnly (Group I		
110	HM8036RI	3.27 (83)	31/2"	3"	3.19 - 3.27	3/4-10x
Н8	H8056RI	3.50 (89) 31/2" 3" 3.43 - 3.50 Clamp Body Only (Group H8)				71/2
	Н8С			uniy (Group	ПО)	
*For addition	nal sizes and sta	inless steel contac	t factory.			

Beta Adapter





The **BETA ADAPTER** allows a clamping junction to be inserted into virtually any hydraulic line. The exclusive square bodied junction adapter design can be used with metallic tubing or hydraulic hose ends. It provides a point of union for hydraulic runs which transition from one form of conveyance to another (i.e. hose to tubing). Once inserted into the customized Beta Adapter clamp body, the junction point is securely clamped fighting the effects of vibration, insuring a leak-free system.

- Beta Adapter cushions can also be used with rubber inserts.
- Z-Clamp split bushings from Group 1 can be utilized with the basic Beta Adapter Group 4 cushion.
- Z-Clamp bushings from Group 2 coincide with Group 5 Beta Adapter assemblies.
- The split bushings provide extra vibration absorption for delicate clamping surfaces.

INSTALLATION - Refer to pages 9 – 11 for complete installation guide.



BETA ADAPTER - OPTIONAL ADAPTERS (FOR USE WITH BETA ADAPTERS & Z-CLAMPS)

		Tube Size	Group 1 (H4) Part No.	Group 2 (H5) Part No.
		1/4"	H4MJA1-4-S	H5MJA2-4-S
	37° JIC	3/8"	H4MJA1-6-S	H5MJA2-6-S
		1/2"	H4MJA1-8-S	H5MJA2-8-S
		5/8"	H4MJA1-10-S	H5MJA2-10-S
A THE PARTY OF THE		3/4"	-	H5MJA2-12-S
		5/8"	-	H5MJA2-14-S
		1"	-	H5MJA2-16-S
		3/8"	H4MJO1-6-S	H5MJO2-6-S
		1/2"	H4MJO1-8-S	H5MJO2-8-S
	O-Ring	5/8"	H4MJO1-10-S	H5MJO2-10-S
	Face Seal	3/4"	-	H5MJO2-12-S
		1"	-	H5MJO2-16-S
	Famala lamatian	1/2"	H4FJA1-8-S	_
T 4	Female Junction	3/4"	_	H5FJA2-12-S
	Female Pipe	3/8" NPT	H4FJA1-6P-S	H5FJA2-12P-S
	Beta Cushions Only (Set of Two)	-	H4JCN-C	H5JCN-C
	Z-Clamp Split Bushing	-	HAC-1 (1-1/2" SERIES) CAN BE USED	HAC-2 (2" SERIES) CAN BE USED

– 8 – www.zsi-foster.com

Beta Clamp Technical Data



BETA CLAMPS TORQUE AND MATERIAL PROPERTIES

TIGHTENING TORQUE								
Clamp	Group	Bolt Size	Aluminum Cushion		Polypropylene Cushion		Polyamide Cushion	
			Lbf	Nm	Lbf	Nm	Lbf	Nm
BETA STANDARD	S1 - S7	1/4"-20	7	10	6	8	6	8
	H3, H4	3/8"-16	22	30	9	12	15	20
DETA HEAVY	H5	3/8"-16	26	35	11	15	18	25
BETA HEAVY	H6	1/2"-13	41	55	29	30	30	40
	H7	5/8"-11	89	120	33	45	41	55
BETA TWIN	T1	1/4"-20	-		4	6	4	6
	T2 - T5	5/16"-18		-	9	12	9	12


The outlined particulars are approximate values and are only valid as references, which are not binding, also with regard to possible protection of third parties, and they do not exempt you from your own examination of suitability of the products delivered by us. Therefore, these values can only be used in a limited sense for construction purposes. The application of the products is carried out outside our control possibilities and, therefore, is exclusively subject to your own area of responsibility. If, however, liability should be possible, it would be limited for all damages to the value of the goods supplied by us and in use by you. It goes without saying, that we guarantee the perfect quality of our products according to our general sales and delivery conditions.

BETA CLAMP MATERIAL PROPERTIES						
Material	Polypropylene (PP)					
Density	Density –					
Tensile strengt h	DIN 53454	25-35 N/mm2				
Flexure stress limit	DIN 53452	36N N/mm2				
Compressive strength	DIN 53454	90 N/mm2				
Impact strength	Impact strength DIN 53453					
Thermo P	Polypropylene (PP)					
Max. temp	-30 to 90°C					
Thermal co	Thermal conductivity					
Linear expa	Linear expansion coeff.					
Electrical	Electrical Properties					
Specific volume	Specific volume DIN 53482					
Chemical	Polypropylene (PP)					
Consistent for weak acids, solvents, mineral oils and seawater.						

DRILL SIZES FOR NPT PIPE TAPS					
Tap Size (In.)	Threads/In.	Drill Dia. (In.)			
1/8	27	R			
1/4	18	7/16			
3/8	18	37/64			
1/2	14	23/32			
3/4	14	59/64			
1	111/2	15/32			
11/4	111/2	11/2			
11/2	111/2	147/64			
2	111/2	27/32			
21/2	8	25/8			
3	8	31/4			
31/2	8	33/4			
4	8	41/4			

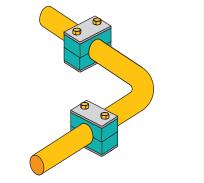
TAP & DRILL SIZES (Unified National Coarse)				
Tap Size (In.)	Threads/In.	Drill Size (In.)		
1/4	20	7		
5/16	18	F		
3/8	16	5/16		
7/16	14	U		
1/2	13	27/64		
9/16	12	31/64		
5/8	11	17/32		
3/4	10	21/32		
7/8	9	49/64		
1	8	7/8		
11/8	7	63/64		
11/4	7	17/64		
13/8	6	17/32		
1 1/2	6	111/32		
13/4	5	1%16		
2	41/2	125/32		

RECOMMENDED PIPE CLAMP SPACING



Pipe (Spacing		
in	mm	ft - in.	m
0.24" - 0.5"	6 - 12.7	3' - 3"	1.0
0.5" - 0.87"	12.7 — 22	3' - 11"	1.2
0.87" — 1.26"	22 - 32	4' - 11"	1.5
1.26" — 1.5"	32 - 38	6' - 7"	2.0
1.5" — 2.24"	38 – 57	8' - 10"	2.7
2.24" — 2.95"	57 – 75	9' - 10"	3.0
2.95" - 3"	75 – 76.1	11' - 6"	3.5
3" - 3.5"	76.1 — 88.9	12' - 2"	3.7
3.5" - 4"	88.9 - 102	13' - 1"	4.0
4" — 4.5"	102 — 114	14' - 9"	4.5
4.5" - 6.6"	114 — 168	16' - 5"	5.0
6.6" - 8.6"	168 — 219	19' - 8"	6.0
8.6" - 12.8"	219 — 324	21' - 12"	6.7
12.8" — 14"	324 - 356	22' - 12"	7.0
14" — 16"	356 – 406	24' - 7"	7.5
16" — 16.5"	406 – 419	26' - 11"	8.2
16.5" — 20"	419 - 508	27' - 11"	8.5
20" - 20.5"	508 – 521	29' - 6"	9.0
20.5" – 22"	521 – 558	32' - 10"	10.0
22" — 31.5"	558 - 800	41' - 0"	12.5

RECOMMENDED CLAMPING FOR BENDS



Bends in the line should be clamped on BOTH sides of the bend as shown.



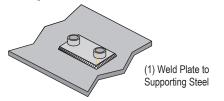
Beta Clamp Installation

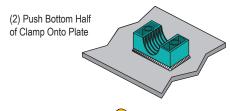
INSTALLATION ON WELD PLATES

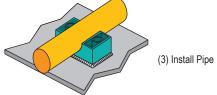
ZSi-Foster weld plates are available for the following Series:

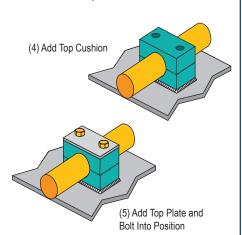
- Standard Series
- Heavy Series
- Twin Series
- Beta Adapters

For best alignment of ZSi-Foster clamps we recommend that you mark their location before welding.









Installation On Weld Plates

- Weld metal welding plates to a weight adjusted base.
- Clip lower half of clamp on to welding plate and insert tube; then add second clamp-half, cover plate, and tighten with screws provided.
- DO NOT weld with plastic clamp in position.
- After assembly the two clamp halves MUST NOT come into contact with each other.

INSTALLATION ON MOUNTING RAILS

ZSi-Foster mounting rails can be used with the following Series:

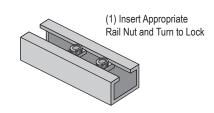
- Standard Series
- Heavy Series (Group H3 to H6)
- Twin Series

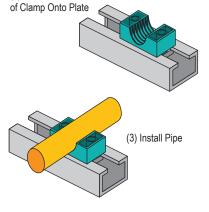
(2) Push Bottom Half

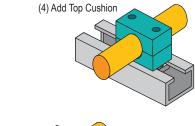
Beta Adapters

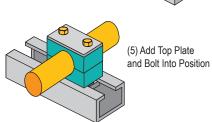
ZSi-Foster mounting rails are available in two different height sizes and are either welded or bolted to the supporting construction.

For Standard Series and Twin Series insert hexagon rail nut and turn to lock. For Heavy Series slide in rail nut.







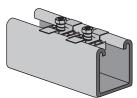


NOTE: The rail nut will slide within the rail so clamp units can be adjusted before being firmly bolted.

INSTALLATION ON CHANNEL

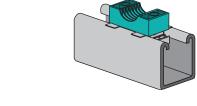
The ZSA Nuts can be used with any clamp using a 1/4-20 mounting bolt. This includes:

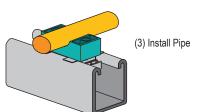
- Standard Series
- Twin Series (T1 Only)
- Beta Rubber Inserts

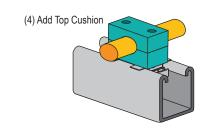


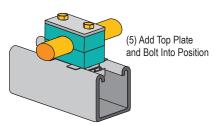
(1) Insert Strut Nuts Into Strut Channel And Turn to Lock

(2) Push Bottom Half of Clamp Onto Strut Nuts









NOTE: The ZSA Nut will slide within the Channel so clamp units can be adjusted before being firmly bolted.

– 10 – www.zsi-foster.com

Beta Clamp Installation

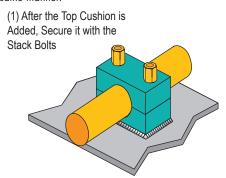


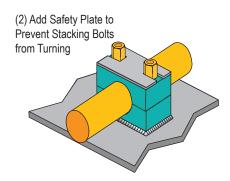
MULTI-LEVEL ASSEMBLY

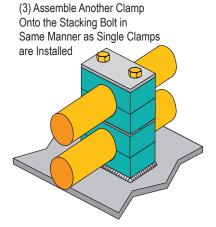
ZSi-Foster multi-level pipe clamps permit easy stacking of several tubes or pipes of the same group. The clamps are connected by stacking bolts.

Safety plates are inserted between the clamps to prevent the stacking bolts from turning.

The example below shows a stacking clamp added to a welded clamp, however, ZSi-Foster stacking assemblies can be fitted to weld plates, rails, or strut in the same manner.





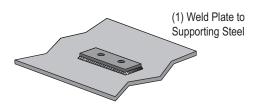


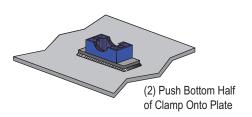
Stacking Assembly

- Weld on welding plate with a fixing bracket.
- Wedge on lower clamp-half, insert tube, add upper clamp-half and tighten with fixing screws.
- Apply a locking plate to upper half of the clamp to prevent fixing screw from twisting.
- Mount the second tube clamp in exactly the same way.

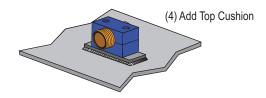
INSTALLATION OF BETA ADAPTER

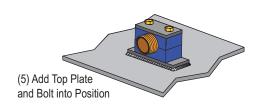
Beta Adapters are installed in much the same manner as Beta Clamps. The weld plate is welded onto exiting structure and the Beta cushion and adapter is assembled onto it.













BETA Hydraulic Clamps™



Beta Standard Series

- For standard hydraulics and systems with less than 1500 PSI without dynamic loads
- Polypropylene cushion and steel components



Beta Twin Smoothie Series

- Reduces wear on hose connection caused by vibration and surge.
- Chamfered and smooth core protects hose cover and extends hose life.
- Uses Beta Twin hardware
- Polypropylene cushion and steel components



Beta Special Metals Series

- Aluminum cushions with steel components are used in high heat applications up to 500°F
- Stainless steel clamp hardware with polypropylene cushion are used in applications where external corrosion is a concern.



Beta Twin Series

- For standard hydraulics, general pipe construction and electrical cables
- Polypropylene cushion and steel components



Beta Adapter Series

- Allows a clamping junction to be inserted into hydraulic lines
- The adapter body is offered in two sizes for use with the Z-Clamp adapter inserts



Beta Rubber Inserts Series

- Available in standard and heavy
- One cushion block provides flexible size range of cushioning.
- Smooth bore core can be used on hose, or for vibration reduction



Beta Cushions Now Made in the USA



Beta Heavy Series

- For systems with greater than 1500 PSI operating pressure, operations with pressure surges, and applications with wide temperature fluctuations.
- Absorbs high levels of shock, noise, and vibration
- Polypropylene cushion & steel components



Beta Standard Smoothie Series

- Reduces wear on hose connection caused by vibration and surge.
- Chamfered and smooth core protects hose cover and extends hose life.
- Uses Beta Standard hardware
- Polypropylene cushion & steel components

Call ZSi-Foster at (800) 323-7053 or order now at ZSi-Foster.com

ZSi-Foster - Canton, MI | La Mirada, CA | Ocala, FL | Springfield, MO